







INSTITUTO DE CIENCIAS DE LA CONSTRUCCIÓN EDUARDO TORROJA

C/ Serrano Galvache 4. 28033 Madrid (Spain) Tel.: (34) 91 302 04 40.

direccion.ietcc@csic.es https://dit.iecc.csic.es

European Technical Assessment

ETA 21 / 1110 of 27/02/2022

English translation prepared by IETcc. Original version in Spanish language

General part

Technical Assessment Body issuing the ETA designated according to Art. 29 of Regulation (EU) 305/2011:

Instituto de Ciencias de la Construcción Eduardo Torroja (IETcc)

Trade name of the construction product:

Product family to which the construction product belongs: **BUILDBOND PE, BUILBOND FR**

Thin metal composite sheet

Manufacturer:

ALUBUILD L.d.a.

Parque Industrial de Gême, 4730-180 Vila Verde – Portugal

Manufacturing plant:

ALUBUILD L.d.a.

Parque Industrial de Gême, 4730-180 Vila Verde – Portugal

This European Technical Assessment contains:

8 pages including 2 annexes which form an integral part of the assessment. Annex 2 contains confidential information and is not included in the European Technical Assessment when that assessment is publicly

available.

This European Technical Assessment is issued in accordance with regulation (EU) No 305/2011, on the basis of:

EAD 210046-00-1201 ed. February 2018.

Thin Metal Composite Sheet

This ETA is a corrigendum of:

ETA 21/1110 version 1 issued on the 17/02/2022

Translations of this European Technical Assessment in other languages shall fully correspond to the original issued document and shall be identified as such.

This European Technical Assessment may be withdrawn by the issuing Technical Assessment Body, in particular pursuant to information by the Commission according to Article 25 Paragraph 3 of Regulation (EU) No 305/2011.

Specific part

1. Technical description of the product

The subject of this European Technical Assessment (ETA) are thin metal composite sheets (TCMS). TCMS consists of two thin layers of metallic skin, which are sandwiching a core in a continuous co-extrusion process. External face of metallic skin can be pre-coated or not. The joining of metallic skins with core is achieved by adhesive which is applied to the core and which is then faced with the top and bottom coated metallic sheets. The bond is formed by temperature and pressure under controlled conditions. The product is subsequently cut to range of sheet sizes. The TMCS Buildbond PE and Buildbond FR are 4 mm thin metal composite sheets composed by:

- Faced skins made of aluminium alloy sheets AW 5005/3005/3105 according to EN 485-2¹ with an 0,50 mm nominal thickness and a tolerance quote according EN 485-4². The sheets are coated on the top surface with a polyvinylidene fluoride (PVDF) or High-density polyester (HDPE) and a polyester (PE) based primer below according to EN 1396³. The reverse side is coated with a polyester (PE) based primer.
- An inner low density polyethylene solid core (LDPE) of thermoplastic resins or an inner polymer and fire retardant mineral solid core (FR).
- Adhesive layer for bonding faced skins and core through a continuous industrial process
- Further information is presented at Tables 1 and 2:

Table 1.1: Physical data of components of thin metal composite sheet Buildbond PE

TMCC		ita oi comp	Characteristics	
TMCS	Material		Characteristics	Value
	Removable protection	n film	Aspect: Thickness (µm):	White and grey 100
	Coating of alloyed	HDPE	Thickness primer (mm): Thickness lacquered layer (mm):	≥ 10 ≥ 20
	aluminium external sheet	PVDF 70/30	Thickness bi-layer (µm): Thickness three-layer(µm):	25±4 40±6
Dividhand	External sheet of coated alloyed H44 aluminium EN AW 5005/3005/3105		Thickness (mm): Linear thermal expansion coefficient (K ⁻¹):	0,5±0,05 23 x 10 ⁻⁶
Buildbond PE	Adhesive		Thickness (mm):	0,05
4±0,2 mm			Colour:	Transparent
120,2 11111	Full mineral core LI		Aspect:	White
		LDPE	Thickness (mm):	3
			Composition:	Confidential (Annex B)
			Density (kg/m ³):	900-960
	A II ·		Thickness (mm):	0,05
	Adhesive		Colour:	Transparent
	Rear sheet of coated alloyed aluminium EN AW 5005/3105/3005	H42 H44 H46	Thickness (mm): Linear thermal expansion coefficient (K ⁻¹):	0,50±0,05 23 x 10 ⁻⁶
	Coating of alloyed aluminium inner sheet	PE coating	Thickness (µm):	5±2 10±2

Table 1.2: Mechanical data of components of thin metal composite sheet Buildbond PE

TMCS	Material	Characteristic	Value	
		E Modulus (MPa)	70 000	
Desilally and	Buildbond PE aluminium 4±0,2 EN AW 5005/3005/3105 mm H42 or H44 or H46		H42	125-165
		Tensile strength R _m (MPa) ⁽³⁾	H44	145-185
			H46	165-205
*		Yield strength R _p 0,2 (MPa) ⁽³⁾	H42	>80
111111			H44	>110
			H46	>135

⁽¹⁾ EN 485-2:2016. Aluminium and aluminium alloys. Sheet, strip and plate. Part.2. Mechanical properties

⁽²⁾ EN 485-4:1993. Aluminium and aluminium alloys - Sheet, strip and plate - Part 4: Tolerances on shape and dimensions for cold-rolled products.

⁽³⁾ EN 1396:2015. Aluminium and aluminium alloys - Coil coated sheet and strip for general applications - Specifications

			H42	>4
		Elongation A ₅₀ (%) (3)	H44	>3
			H46	>2
	Door shoot of alloyed aluminium EN	E Modulus (MPa)		70 000
	Rear sheet of alloyed aluminium EN AW 5005/3005/3105 H42 or H44 or H46	Tensile strength R _m (MPa) ⁽³⁾		145-185
		Yield strength R _p 0,2 (MPa) ⁽³⁾		>110
	H42 01 H44 01 H40	Elongation A ₅₀ (%) ⁽³⁾		>3

Table 2.1: Physical declared data of components Buildbond FR

		Characteristics	Value		
			White and grey		
·	rotection				
	1		100		
	HDPE		≥ 10 ≥ 20		
		i nickness iacquered layer (mm):	≥ 20		
	PVDF	Thickness bi-layer (µm):	25±4		
	70/30		40±6		
		3 (1 /			
	1140				
	—	Thickness (mm):	0,5±0,05		
		Linear thermal expansion coefficient (K-1):	23 x 10 ⁻⁶		
		, ,			
Adhesive		Thickness (mm):	0,05		
			Transparent		
Full mineral core			Black		
	······ FR	Thickness (mm):	3		
		Composition:	Confidential (Annex B)		
		Density (kg/m ³):	1.400-1.600		
Adhesive		Thickness (mm):	0,05		
		Colour:	Transparent		
Rear sheet of coated alloyed	H42 H44	Thickness (mm):	0,5±0,05		
aluminium 5005/3105/3 005		Linear thermal expansion coefficient (K ⁻¹):	23 x 10 ⁻⁶		
Coating of alloyed aluminium	PE coating	Thickness (µm):	5±2 10±2		
	Removable p film Coating of alloyed aluminium external sheet External sheet of coated alloyed aluminium 5005/3005/3 105 Adhesi Full mineral core Adhesi Rear sheet of coated alloyed aluminium 5005/3105/3 005 Coating of alloyed	Coating of alloyed aluminium external sheet of coated aluminium 5005/3105/3 005 Coating of alloyed aluminium 5005/3105/3 005 Coating of alloyed aluminium 5005/3105/3 005 Coating of alloyed aluminium coating of alloyed aluminium coating	Removable protection film Coating of alloyed aluminium external sheet External sheet of coated aluminium 5005/3105/3 005 Coating of alloyed aluminium external sheet Full mineral core Rear sheet of coated aluminium coated aluminium sheet Franciscopic sheet Franciscopic sheet Aspect: Thickness primer (mm): Thickness lacquered layer (µm): Thickness bi-layer (µm): Thickness three-layer(µm): Thickness (mm): Linear thermal expansion coefficient (K-1): Thickness (mm): Colour: Aspect: Thickness (mm): Colour: Aspect: Thickness (mm): Composition: Density (kg/m³): Thickness (mm): Colour: Thickness (mm): Colour: Thickness (mm): Composition: Density (kg/m³): Thickness (mm): Colour: Thickness (mm): Colour: Thickness (mm): Colour: Thickness (mm): Thickness		

Table 2.2: Mechanical declared data of thin metal composite sheet Buildbond FR

TMCS	Material	Characteristic		Value
	External sheet of coated alloyed aluminium EN AW 5005/3005/3105 H42 or H44 or H46 Rear sheet of alloyed aluminium EN AW 5005/3005/3105 H42 or H44 or H46	E Modulus (MPa)		70 000
			H42	125-165
		Tensile strength R _m (MPa) ⁽³⁾	H44	145-185
			H46	165-205
			H42	>80
Buidlbond		Yield strength R _p 0,2 (MPa) ⁽³⁾	H44	>110
FR			H46	>135
4±0,2		Elongation A ₅₀ (%) ⁽³⁾	H42	>4
mm			H44	>3
			H46	>2
		E Modulus (MPa)		70 000
		Tensile strength R _m (MPa) (3)		145-185
		Yield strength R _p 0,2 (MPa) (3)		>110
	1142 01 1144 01 1140	Elongation A ₅₀ (%) (3)	>3	

2. Specification of the intended use in accordance with the applicable EAD.

2.1 Intended use

The (TCMS) product is intended to be used for manufacturing of:

- Cladding elements (cassettes/coffering, panels) in external and internal wall cladding kits
- Parts (filling elements) of partition kits.
- Filling elements in external or internal supported ceilings.
- Rail filling.
- Substrate boards for information and orientation systems.

The provisions made in this European Technical Assessment are based on an assumed working life of 25 years as minimum according to EAD, provided that the TMCSs are subject to appropriate use and maintenance.

The indications given on the working life cannot be interpreted as a guarantee given by the producer, but are to be regarded only as a means for choosing the right product in relation to the expected economically reasonable working life of the works.

2.2. Manufacturing

The European Technical Assessment is issued for the TMCSs on the basis of agreed data/information, deposited with the Instituto de Ciencias de la Construcción Eduardo Torroja (IETcc), which identifies the product that has been assessed and judged. Changes to the product or production process, which could result in this deposited data/information being incorrect, shall be notified to IETcc before changes are introduced.

IETcc will decide whether or not such changes affect the ETA and consequently the validity of the CE marking on the basis of the ETA and if so whether further assessment or alterations to the ETA shall be necessary.

2.3. Design and installation

It is assumed that the product will be installed according to the manufacturer's instructions or (in the absence of such instructions) according to the usual practice of the building professionals.

2.4. Packaging, transport and storage

The information on packaging, transport, and storage is given in the manufacturer's technical documentation. It is the responsibility of the manufacturer(s) to ensure that this information is made known to the concerned people. Products must be stored in a dry and cool place and protected from sun, rain and snow.

2.5. Use, maintenance and repair

Maintenance of the installation of the construction elements resulting from manufacturing of TMCS should include inspections on site, taking into account the following aspects:

- Appearance of any damage such as cracking, delamination o detachment due to permanent and irreversible deformation.

- Regarding other metallic elements used for its fixing: Presence of corrosion or water accumulation.
- Necessary repairs should be done rapidly, using the same TMCS components and following the repair instructions given by ETA holder.

The information on use, maintenance and repair is given in the manufacturer's technical documentation. It is the responsibility of the manufacturer to ensure that this information is made known to the concerned people.

3. Performance of the product and references to the methods used for its assessment

Basic Works Requirement 2. Safety in case of fire:

3.1.1 Reaction to fire

Table 3. Classification of TMCS according to EAD 210046-00-1201 Cl. 2.2.1

Thin metal composite sheet	Thickness: Nominal / skin / skin Material	Performance	Class
Buildbond PE	4 / 0,5 / 0,5 Alloyed aluminium	Reaction to fire	No performance assessed
Buildbond FR (HDPE)	4 / 0,5 / 0,5 Alloyed aluminium	Reaction to fire	No performance assessed
Buildbond FR (PVDF)	4 / 0,5 / 0,5 Alloyed aluminium	Reaction to fire	B-s1,d0

Based on Tests Report (ref. Nr. 4367T21-Part 1) and Classification Report (ref. Nr. 4367T21-Part 2) (issued by AFITI LICOF – Center for Fire Testing and Research). The product was tested according to Annex E of EAD 21004600-1201, using TMCS with PVDF based primer, open horizontal and vertical joints of 20 mm, fixed to an aluminium substructure of vertical aluminium profiles fixed to the substrate, considering an air gap cavity of at least 40 mm between the TMCS and an insulation layer made of mineral wool 50 mm thickness and 70 kg/m³ density. A 10 mm joint was left between the panel and the top of the U-Profile of the test frame to ensure ventilation in the air gap.

The tests were carried out according to the European Standards EN ISO 1716 (4) and EN 13823 (5), and the corresponding classification according to the European Standard EN 13501-1 (6) and Commission Delegated Regulation N. 2016/364.

Basic Works Requirement 4. Safety and accessibility in use:

- 3.2.1 Tensile performance core included: No performance assessed
- 3.2.2 Tensile performance without core: No performance assessed
- 3.2.3 Tensile strength perpendicular to the face: No performance assessed

3.2.4. Flexural performance:

The initial bending strength R_{bend,INI} has been determined according to EAD 210046-00-1201, clause 2.2.4.

⁽⁴⁾ EN ISO 11925-2:2021. Reaction to fire tests for products – Ignitability of products subjected to direct impingement of flame. Part 2: Single flam source test (5) EN 13823:2021. Reaction to fire tests for building products - Building products excluding floorings exposed to the thermal attack by a single burning item. (6) EN 13501-1:2019. Fire classification of construction products and building elements-Part 1: Classification using data from reaction to fire tests.

Table 4. Bending strength in four-point test arrangement (length span 300 mm) of TMCS

Thickness: Nominal / skin / skin material	Performance		Average value	Standard deviation (σ _n)	Characteristic value (R _{bend,k)}	One-sided bottom confidence level at the confidence level 95 %
Buildbond PE 4 / 0,5 / 0,5 Alloyed aluminium	Bending strength Rbend,INI	[MPa]	92,33	1,25	90,31	
	Bending modulus of elasticity E _{bend}	[GPa]	25,75	0,36	-	25,53 - 25,68
Buildbond FR	Bending strength Rbend,INI	[MPa]	115,92	0,64	114,53	
4 / 0,5 / 0,5 Alloyed aluminium	Bending modulus of elasticity E _{bend}	[GPa]	28,88	0,12		28,77 - 28,94

Table 5. Bending strength in three-point test arrangement (length span 250 mm) of TMCS

Thickness: Nominal / skin / skin material	Performance		Average value	Standard deviation (σ _n)	Characteristic value (Rflexk)	Remarks
Buildbond PE 4 / 0,5 / 0,5 Alloyed aluminium	Bending strength Rflex,INI	[MPa]	91,88	1,42	88,88	No breakage
Buildbond FR 4 / 0,5 / 0,5 Alloyed aluminium	Bending strength R _{flex,INI}	[MPa]	117,85	1,66	114,20	No breakage

3.2.5. Shear performance: No performance assessed

3.2.6. Thickness:

3.2.6.1. Total thickness of sheet

Table 6. Thickness of sheet

TMCS	Thickness in average [mm]	Two-sided confidence interval of thickness d _{0,975} [mm]
Buildbond PE	3,999	3,977- 4,022
Buildbond FR	4,067	4,062 – 4,073

3.2.6.2. Thickness of skin: No performance assessed

3.2.7. Apparent and density: No performance assessed

3.2.8. Torque Peeling strength: No performance assessed

Table 7. Peeling strength ASTM D 1781-98

	3.1.3.3.1.3.1.3.1.3.1.3.1.3.1.3.1.3.1.3							
			Performance			Two-sided confidence interval		
TMCS	Values	Force F ₀	T ini	T ini Torque peeling T ini [N.m/m] average		of torque peel strength in initial state $T_{INI,0,975}$ [N.m/m]		
		845,20	357,10					
Buildbond PE	Rear side	937,70	404,28	382,48	19,42	334,23 – 430,73		
		901,97	386,05					
4 / 0,5 / 0,5	Front side	764,97	316,18	331,33	12,81	299,51 – 363,15		
Alloyed		826,40	347,51					
aluminium		792,63	330,29					
		689,30	275,52					
Buildbond	Rear side	850,30	357,63	308,85	35,26	221,27 - 396,43		
FR		724,33	293,39					
4 / 0,5 / 0,5	Front side	816,97	340,05	345,89				
Alloyed		924,57	394,92		37,87	251,82 – 439,96		
aluminium		743,77	302,71					

- 3.2.9. Hard body impact: No performance assessed
 - Basic Works Requirement 5. Protection against noise:
- 3.2.10. Dynamic stiffness: No performance assessed
 - Basic Works Requirement 6. Energy economy and heat retention:
- 3.2.11. Coefficient of thermal conductivity: No performance assessed
 - Basic Works Requirement 7. Sustainable use of natural resources:
- 3.2.12. Durability: No performance assessed
- 4. Assessment and verification of constancy of performance AVCP

With regard to reaction to fire for products covered by this EAD the applicable European legal act is Decision 2003/64/EC. The systems are:

- For thin metal composite sheet BUILDBOND FR: System 1
- For thin metal composite sheet BUILDBOND PE: System 2+

5. Technical details necessary for the implementation of the AVCP system, as provided for in the applicable EAD

The ETA is issued for this kit on the basis of agreed data/information which identifies the product that has been assessed and judged. Detailed description and conditions of the manufacturing process of the kit, and all the relevant design and installation criteria of this kit are specified in the manufacturer's technical documentation deposited with the IETcc. The main aspects of this information are specified in the following sections. It is the manufacturer's responsibility to make sure that all those who use the kit are appropriately informed of specific conditions according to sections 1, 2, 3, 4 and 5 including the annexes of this ETA.



Instituto de Ciencias de la Construcción Eduardo Torroja CONSEJO SUPERIOR DE INVESTIGACIONES CIENTÍFICAS

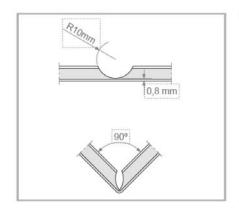
c/ Serrano Galvache n. 4. 28033 Madrid. Tel.: (34) 91 302 04 40 https://dit.ietcc.csic.es

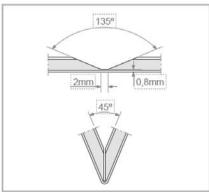


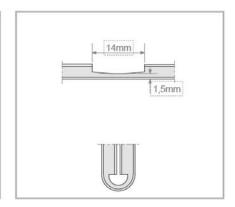
On behalf of the Instituto de Ciencias de la Construcción Eduardo Torroja Madrid. 27th February 2022



Annex 1: Figure







Annex 2: Quality control of components of kits manufactured by suppliers or holder

This confidential information and is not included in the European Technical Assessment when that assessment is publicly available.