

# PRODUCT INFORMATION & TECHNICAL DATA

#### **ALPOLIC**

ALPOLIC™ is a brand of the Mitsubishi Chemical Corporation and has been setting trends and standards for building architecture with its exceptional quality products for more than 45 years. ALPOLIC™ aluminium composite panels consist of two aluminium sheets which are applied to a mineral core. They are manufactured in a coil coating process using the most stringent safety and requirements. These are the only panels in the industry that are almost 100% recyclable. In terms of fire protection they provide the maximum safety.

#### **FEATURES**



Excellent flatness derived from the continous laminating process



The coil coating process ensures complete color consistency



ALPOLIC™ is rigid and lightweight

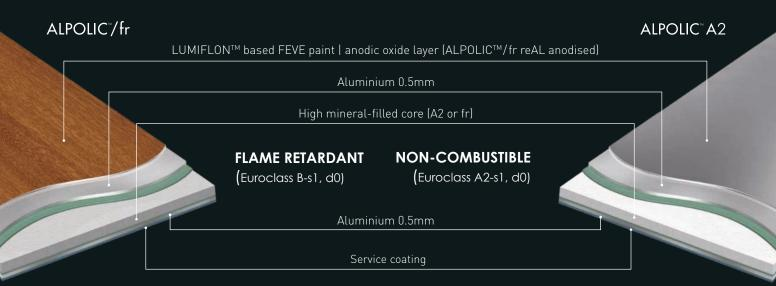


Easy tp process with ordinary fabrication machines and tools



With its high mineral-filled core, ALPOLIC<sup>™</sup> has been ranked up to class A2 which is one of highest fire-safety grades in accordance with European Norm (EN) standard

### COMPOSITION



Total thickness: 3, 4 and 6mm

Total thickness: 4mm

#### **Products**

Product	Description	Standard Surface Finish	Fire Classification (EN 13501-1:2010)
ALPOLIC™ A2 ACM	ALUMINIUM Composite Materials LUMIFLON™ based FEVE paint (coil coated)		A2-s1, d0
ALPOLIC™/fr ACM ALUMINIUM Composite Materials		LUMIFLON™ based FEVE paint (coil coated)	B-s1, d0
ALPOLIC™/fr ACM reAL anodised	ALUMINIUM Composite Materials	Anodic oxide layer (coil anodised)	B-s1, d0
ALPOLIC™/fr SCM STAINLESS STEEL Composite Materials		* Dull (DL) * Hair Line (HL) * Mirror (MR) * Linen (LN)	B-s1, d0
ALPOLIC™/fr TCM TITANIUM Composite Materials		Dull (DL)	B-s1, d0

#### Dimension (Standard)

		ALPOLIC™ A2 ACM	ALPOLIC™/fr ACM	ALPOLIC™/fr ACM reAL anodised	ALPOLIC	™/fr SCM	ALPOLIC™/fr TCM
Thickness (tolerance: ± 0.2mm)		4mm	3mm, 4mm, 6mm	3mm, 4mm, 6mm	4mm		4mm
Metal skin	Surface	Aluminium (0.5mm)	Aluminium (0.5mm)	Aluminium (0.5mm)	Stainless st	eel (0.3mm)	Titanium (0.3mm)
(thickness)	Back	Aluminium (0.5mm)	Aluminium (0.5mm)	Aluminium (0.5mm)		ss steel mm)	Stainless steel (0.3mm)
					DL, HL	1,000mm, 1,219mm	
Standar (tolerance	1 250mm 1 500mm	1,285mm, 1,535mm	1,535mm	MR	990mm, 1,200mm	1,000mm, 1,219mm	
					LN	1,219mm	
Maximu	m width	2,015mm	2,050mm	1,575mm	Standard width only		Standard width only
Len	gth	1 000 7 200	1,800mm – 7,300mm	1,800mm – 7,300mm	DL, HL, LN	1,800mm - 7,200mm	1 000 7 200
(tolerance	1,800mm - 7,300mm	1,800mm – 7,300mm			MR	1,800mm - 5,000mm	1,800mm – 7,300mm
* Remarks				A2 core is possible upon request	DL: Dull HL: Hair Line MR: Mirror LN: Linen		Dull finish only
(Bow tol	erance)		(± 5mm,	m (0.5%) of the length and/	or width)		
(Squarenes	s tolerance)	(± 5mm)					

#### Characteristics (4mm thick)

	(4mm)	Method	Unit	ALPOLIC™ A2 ACM	ALPOLIC™/fr ACM	ALPOLIC™/fr reAL anodised	ALPOLIC™/fr SCM	ALPOLIC™/fr TCM
es	Weight	-	kg/m²	8.4	7.6	7.6	10.2	9.3
Physical properties	Thermal expansion	ASTM D696	x 10 <sup>-6</sup> /°C	19	24	24	10.4	10.4
l pro	Thermal conductivity	ASTM D696	W/(m.K)	0.63	0.45	0.45	0.4	0.4
/sica	Thermal resistance	ASTM D976	m².K/W	0.15	0.16	0.16	0.16	0.16
된	Deflection temperature	ASTM D648	°C	110	116	116	117	112
es	Tensile strength	ASTM E8	MPa, N/mm²	43	49	49	84	69
oerti ateri	0.2% proof stress	ASTM E8	MPa, N/mm²	41	44	44	69	60
p rog	Elongation	ASTM E8	%	3.8	5	5	12.6	11.1
nical	Flexural elasticity, E	ASTM C393	GPa, kN/mm²	38.5	39.8	39	70.6	49
Mechanical properties of composite material	Flexural rigidity, EI	ASTM C393	kN.mm²/mm	204	137	137	372	265
Ž o	Punching shear resistance	ASTM D732	MPa, N/mm²	37	32	32	55	48
Soun	d transmission loss	ASTM E413	dB	27	27	27	30	25
Meta	Metal thickness with equivalent rigidity			Aluminium 3.3mm	Aluminium 3.3mm	Aluminium 3.3mm	Stainless Steel 2.9mm	Titanium 3.1mm
Minir	num bendable radius			600mm	100mm	Not applicable	100mm	100mm

### FIRE PERFORMANCE 📎

ALPOLIC<sup>TM</sup> A2 and ALPOLIC<sup>TM</sup>/fr is a safe exterior cladding material, passing most of all mandatory requirements for exterior wall applications in the following countries and test standards. The main ingredient of the core material does not permit the proliferation of flame and restricts the development of smoke detrimental to evacuation activities. Always consult local building codes before actual use.

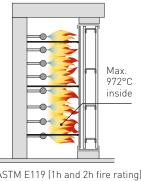
#### **Example of fire tests**



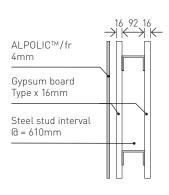




TsNNIISK Natural Fire Test (Russia)



ASTM E119 (1h and 2h fire rating)









Allowable temperature to pass: 139°C + room temperature




Actual peak temperature during the test: 109°C

#### Fire test standards in the world applicable for ALPOLIC™ A2 and/or ALPOLIC™/fr

Country	Test Standard
EU (applicable in Europe, Switzerland and Turkey)	EN 13823, EN ISO 1716, EN ISO 11925-2, EN 13501-1
United Kingdom	BS 476 Part 6 & 7, BS 8414-1, BS 8414-2, BR 135
Poland	PN/B-02867
Czech Republic	CSN 73 0862, CSN 73 0863
Hungary	MSZ 14800-6:2009
Austria	0ENORM B 3800-5
Russia	GOST 30244-94 method II, SNIP 21-01-97*, TsNIISK Natural Fire Test
USA	NFPA 259-93 (British Thermal Unit), ASTM D1781-76 (Climbing Drum Peel Test), ASTM E-84 (Tunnel Test), ASTM E-108 Modified, UBC 26-9 & NFPA 285 (ISMA Test), ASTM E108 (Fire Test for Roof Covering), ASTM E119 (1-hr and 2-hrs Fire Rating), UBC 26-3 (Interior Room Corner Test), Combustion Toxicity Test New York State Uniform Fire Prevention and Building Code
Canada	CAN/ULC-S 134-92 (Full-scale Exterior Wall Fire Test)
Japan	ISO 5660-1 (Heat Release Test for Non-combustible Material)
China	GB8625, GB8628 ,GB8627
Singapore	BS 476 Part 6 & 7, Local fire regulation
Malaysia	BS 476 Part 6 & 7, ISO 9705:1993, Local fire regulation





#### Classification of fire behavior - the core material and the paint layers determine the fire classifications

Classification in accordance	European Classification in accordance with EN 13501-1		Remarks General		Product	Appx. Portion of combustible ingre-	Heat potential of	
with DIN 4102	General grade	Smoke emis- sion grade	Droplets grade	Remarks	ocherut	reference	dients within the core material	the core material
A2	A2	s1	d0	The highest fire classification for ACM, without any building height limitation	"Non-combustible" "Limited combustible" (UK)	ALPOLIC™ A2	< 10%	< 3 MJ/kg
B1	В	s1	d0	Regular ACM for the building facades with fire safety	"Hard to burn" "Very low	ALPOLIC™/fr	< 30%	< 15 MJ/kg
B1 with remarks	A2, B, C	s2/s3	d1/d2	Remarks of smoke and/ or Flaming droplets	flammability" (UK)	ACM core with more combustible ingredients		
B2	D, E	s1/s2/s3	d0/d1/d2	Not recommended or restricted in terms of fire safety for the building facades	"Flammable"	ACM core with 100% plastics (combustible ingredients)	100%	> 45 MJ/kg

Note: Mitsubishi Polyester Film GmbH is not responsible for terminology or accuracy information. Always follow the local fire code regulations.

#### Fire retardant mechanism chemical reaction of ALPOLIC™/fr during combustion

Ingredient	Ratio	Chemical Reaction	Status
Polyethylene	≒30%	$\begin{array}{cccccccccccccccccccccccccccccccccccc$	Heat Generation
Aluminium Hydroxide	≒ 70%	$\begin{array}{cccccc} \text{Aluminium Hydroxide} & \rightarrow & \text{Alumina} & + & \text{Water} \\ & & 2 \text{Al}(\text{OH})_3 & \rightarrow & \text{Al}_2 \text{O}_3 & + & 3 \text{H}_2 \text{O} \\ & & & & & & & & & & & & & & & \\ \end{array}$	Heat Absorption

#### Comparison of melting point of various metals

Metal	Titanium	Stainless Steel	Copper	Aluminium	Zinc	
Melting Point	1,668°C	1,424°C	1,084°C	660°C	420°C	

Note: The same core material is used for ALPOLIC  $^{\text{TM}}$  / fr SCM, TCM, CCM and ZCM, as ALPOLIC™/fr ACM



ALPOLIC<sup>™</sup> panels offer coatings with a variety of colors and patterns, including a wide gloss range from 15% to 80% at 60 degree. LUMIFLON<sup>™</sup> based FEVE (Fluoro Ethylene Vinyl Ether) coil-coated paint is applied to ALPOLIC<sup>™</sup> as the standard coating system.

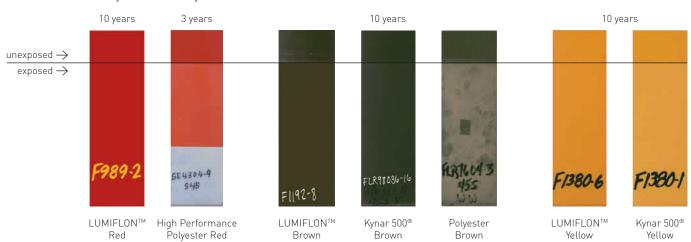
LUMIFLON™ based paint systems are considered to be the best in the world, not only exceeding PVDF 70/30 (70% PVDF + 30% Acrylic) in durability standards, but also offering a wide gloss and color range and the availability of repair coatings to be applied at half temperature.

During transportation, fabrication or installation of the panels, there is always the risk for scratches. So far repairing these scratches at the job site has been difficult or even impossible with a high temperature curing paint system. LUMIFLON™ paint system allows you to repair or even overcoat a whole panel under normal temperatures. Room temperature cured type repair spray cans (for small scratch repair) and/or UL cans (for overcoating wider area by spray guns) can be provided upon request.

## General comparison between conventional paints and LUMIFLON™

	LUMIFLON™ for ALPOLIC™	PVDF 70/30	Polyester
Weatherability	20 years	20 years	3 – 5 years
Gloss	15 – 80%	25 – 35%	25 – 90%
Color Range	Wider	Limited	Wider
Repair Coating	Can be done	Difficult	Can be done
Pencil Hardness	H – 2H	F	2H
Bendability	2T	1T	2T

#### South Florida exposure test panels



ALPOLIC<sup>TM</sup> Paint Coating is usually evaluated with chamber tests such as accelerated weathering test, salt spray etc., but it is also checked regularly by means of actual exposures over decades in the harsh climate coastal areas (Numazu, Japan and Florida, USA).



#### **Accelerated weathering test 1**

Solar radiation energy				Gloss re	etention
(M Langley)	0	0.5	1	1.5	2
LUMIFLON™ (for ALPOLIC™)	100%	95%	90%	85%	83%
PVDF 70/30	100%	85%	70%	60%	58%
Acrylic urethane	100%	70%	15%	-	-
Baked acryl	100%	18%	_	_	_

Natural light condensing type: Emmaqua test in Arizona, USA Irradiation of 2 million Langley (amount of lights is equivalent to irradiation for 20 years)

#### Accelerated weathering test 2

Exposure time				Gloss re	etention
(hours)	0	2,000	4,000	6,000	8,000
LUMIFLON™ (for ALPOLIC™)	100%	95%	95%	83%	82%
PVDF 70/30	100%	85%	70%	60%	58%
Acrylic urethane	100%	70%	15%	-	-
Baked acryl	100%	70%	15%	-	-
Polyester	100%	18%	-	-	-

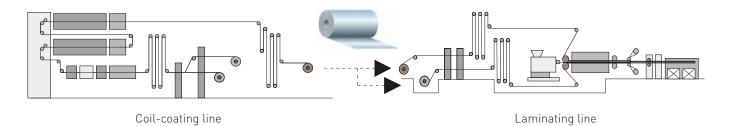
Sunshine Weather-O-Meter (SWOM)



Natural exposure test in Florida, USA

## PRODUCTION PROCESS AND FABRICATION

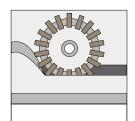
#### **Production process**



#### **Fabrication methods**



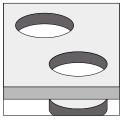
Sawing



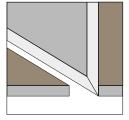
Perforation



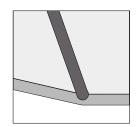
Bending



Punching



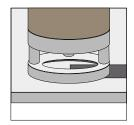
Shearing



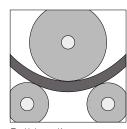
Folding



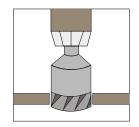
Drilling



Embossed



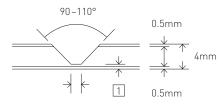
Roll bending



Milling



#### U-grooving shape



Flat bottom 2 3 Leave core material

	ALPOLIC™/fr	ALPOLIC™ A2
1	0.7mm – 0.9mm	0.65mm – 0.75mm
2	3mm	3mm – 4mm
3	0.2mm – 0.4mm	0.15mm – 0.25mm

### JOINTING AND FIXING TECHNIQUE

#### Dimensional tolerances of ALPOLIC™ aluminium composite panels:

Width ± 2mm				
Length	± 4mm			
Thickness	± 0.2mm in 3 and 4mm thick, ± 0.3mm and 6mm thick			
Bow	Maximum 0.5% (5mm/m) of the length or width			
Diagonal difference Maximum 5mm				

#### **Examples of ALPOLIC™ facade fixing systems**




External wall cladding Visible Rivet System (Face Fixed)



External wall cladding (non-visible cassette system)



External wall cladding (non-visible hanging cassette system)



Roof covering



Unitized Curtain Wall System



Back panel of Glass Curtain Wall System

Data embodied herein is intended only for estimate by technically skilled persons, with any use thereof to be at their own discretion and risk. Mitsubishi Polyester Film shall have no responsibility or liability for results from such use or infringement of any patent or other property right.



#### MITSUBISHI CHEMICAL CORPORATION

ALPOLIC Department

1-1-1, Marunouchi, Chiyoda-ku, Tokyo 100-8251, Japan

phone: +81 3 6748-7348 +81 3 3286-1307 mpi-ho-info@alpolic.jp

#### MITSUBISHI CHEMICAL EURO ASIA LTD.

Bağlarbaşi Kisikli Cad., No: 4, Sarkuysan-AK Iş Merkezi, S-Blok, Teras Kat, Altunizade, Üsküdar, 34664 Istanbul, Turkey

phone: +90 216 651-8670/71/72 +90 216 651-8673 fax: info@alpolic.com.tr

#### MITSUBISHI CHEMICAL ASIA PACIFIC PTE LTD.

Sales & Marketing Department

Mapletree Anson, 60 Anson Road, #10-01, Singapore 079914

phone: +65 6226-1597 +65 6221-3373 fax. mpap-sg-info@alpolic.sg

#### MITSUBISHI CHEMICAL COMPOSITES AMERICA, INC.

ALPOLIC Division 401 Volvo Parkway, Chesapeake, VA 23320, USA phone USA: 800 422 7270 phone international: + 1 757 382 5750

fax: +1 757 436 1896 info@alpolic.com

#### MITSUBISHI POLYESTER FILM GmbH

ALPOLIC Division

Kasteler Straße 45/E512 65203 Wiesbaden, Germany

phone: +49 611 962-3482 +49 611 962-9059 fax:

info@alpolic.eu www.alpolic.eu



Quality made in Germany



Our materials are almost 100 % recyclable. Even waste from ALPOLIC™ plants is collected and recycled.





Trademark of AGC Chemicals, LUMIFLON Asahi Glass Co., Ltd.

The material properties or data in this publication are portrayed as general information only and are not product specifications. Due to product changes, improvements and other factors, Mitsubishi Chemical Corporation reserves the right to change or withdraw information contained herein without prior notice. Care has been taken to ensure that the contents of this publication are accurate, but Mitsubishi Chemical Corporation do not accept responsibility for errors or for information that is found to be misleading. ©2019 Mitsubishi Chemical Corporation. All rights reserved. ALPOLIC™ is a trademark of Mitsubishi Chemical Corporation.